

## **Company Update**

**November 2008** 



## **Forward-Looking Statements**

This presentation contains forward-looking statements within the meaning of Section 27A of the Securities Act of 1933 and Section 21E of the Securities Exchange Act of 1934. All such statements, other than statements of historical fact, are statements that could be deemed "forward-looking statements" within the meaning of the Private Securities Litigation Reform Act of 1995, including, without limitation, any projections of revenue, gross margin, expenses, earnings or losses from operations, or other financial items; future production volumes, results of exploration, exploitation, development, acquisition and operations expenditures, and prospective reserve levels of property or wells; any statements of the plans, strategies and objectives of management for future operations; any statements concerning developments, performance or industry rankings; and any statements of assumptions underlying any of the foregoing. Although we believe that the expectations set forth in these forward-looking statements are reasonable, they do involve risks, uncertainties and assumptions that could cause our results to differ materially from those expressed or implied by such forward-looking statements. The risks, uncertainties and assumptions referred to above include the performance of contracts by suppliers, customers and partners; employee management issues; complexities of global political and economic developments; geologic risks and other risks described from time to time in our reports filed with the Securities and Exchange Commission ("SEC"), including the Company's Annual Report on Form 10-K for the year ended December 31, 2007 and subsequent quarterly reports on Form 10-Q. You should not place undue reliance on these forward-looking statements which speak only as of the date of this presentation and the associated press release. We assume no obligation or duty and do not intend to update these forward-looking statements except as required by the securities laws.

The United States Securities and Exchange Commission permits oil and gas companies, in their filings with the SEC, to disclose only proved reserves that a company has demonstrated by actual production or conclusive formation tests to be economically and legally producible under existing economic and operating conditions. Statements of proved reserves are only estimates and may be imprecise. Any reserve estimates provided in this presentation that are not specifically designated as being estimates of proved reserves may include not only proved reserves but also other categories of reserves that the SEC's guidelines strictly prohibit the Company from including in filings with the SEC. Investors are urged to consider closely the disclosure in the Company's 2007 Form 10-K.



# **Helix Profile**



#### The Helix Mission

Helix Energy Solutions Group provides life-of-field services and development solutions to offshore energy producers worldwide. Helix actively reduces finding and development costs through a unique mix of offshore production assets, service methodologies, and highly skilled personnel.





#### **Helix Defined**



World-class global services contractor offering critical offshore field development services / oil and gas production




#### **Reservoir Ownership Adds Value**

Backlog for services

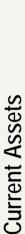
Enables utilization for new assets/ services

Adds incremental returns through production with lower F&D costs

Provides incremental cashflow allowing accelerated services growth



Consistent long-term sustainable growth in a cyclical business





## **Contracting Services**



Reservoir **Technology** 

90+ Engineers



Drilling / Completion

O4000 w/ Drilling Upgrade\*



**Production Facilities** 

Marco Polo TLP (50%)

Independence Hub Semi (20%)



#### Construction

**Pipelay** Intrepid **Express** 

**ROV** 

39 ROVs

2 ROV Drill Units 7 Chartered Vessels

6 Trenchers (200 – 2000hp)

**Shelf Construction** 

\*upgrade completed in 2008



#### Well Ops

Q4000

Seawell

Mobile SILs

58% interest in Cal Dive



Helix Producer I Caesar

Well Enhancer



#### **2008 Market Launches**

## **MODU DP Q4000 with Drilling Upgrade**



Slimbore drilling capabilities added to a proven rigless well intervention platform ideally suit the Q4000 to meet increasing demand for deepwater drilling services



#### 2008 Market Launches

## i-Trencher ROV System





The state of the art i-Trencher deepwater trenching and burial system is the most powerful and adaptable ROV in the Helix fleet



#### **2009 Fleet Expansion**

#### **MV Well Enhancer**




Helix's newbuild vessel delivers advanced Rigless Well Intervention capabilities to North Sea operators



#### **2009 Fleet Expansion**

#### **MV Caesar**





Caesar is among the world's largest deepwater construction vessels, a "floating factory" capable of laying pipelines up to 42 inches in diameter



#### **2009 Fleet Expansion**

#### **MV Helix Producer I**





The Gulf of Mexico's first Floating Production Unit is designed to restore profitability to marginal fields without the use of a production platform



#### **Strategic Focus on Deepwater**

#### **Contracting Services**

- Established services presence initially with *Intrepid*, *Express* and Q4000
- Q4000 drilling upgrade in 2008 increases capabilities
- Caesar, Well Enhancer and Helix Producer I will significantly expand capacity and EBITDA in 2009 and beyond

#### Oil and Gas

- Expanded focus on deepwater O&G production through the Remington acquisition in 2006
- 29 current deepwater inventory prospects – 1.0 Tcfe risked potential
- Initial two prospects drilled resulted in 200+Bcfe of reserve additions
- Ongoing prospect generation efforts to identify new leases





#### **Near Term Objectives**

#### 2008

- Restore Gulf of Mexico production shut in by Hurricane Ike
- Protect balance sheet

#### 2009

- Deliver new assets into fleet
- Reduce debt
- Continue unlocking the value in the deepwater prospect portfolio through exploration drilling with partners on a promoted basis
- Bring on newly developed deepwater production



## **Strategic Objectives**

- Primary goal maximize shareholder value
- Maximize debt reduction from positive free cash flow to position the balance sheet for future growth
- Continue to evaluate strategic alternatives likely to increase shareholder value, including:
  - Sell or spin off all or part of Oil and Gas business
  - Potentially monetize remaining 58% of Cal Dive, but remain a rational investor
  - Specific challenges include:
    - Debt covenants
    - Tax leakage
    - Financing
    - Market conditions



#### **Helix Historical Trends**

(\$ amounts in millions, except share and per share amounts)

	<u>2003</u>	<u>2004</u>	<u>2005</u>	<u>2006</u>	<u>2007</u>	2008 E	2008 YTD
Revenues	\$ 396	\$ 543	\$ 799	\$ 1,367	\$ 1,767	\$ 2,160	\$ 1,607
Enterprise Value	\$ 2,043	\$ 3,262	\$ 3,226	\$ 4,135	\$ 5,539	\$ 2,688 *	\$ 2,688 *
Adjusted EBITDAX	127	239	353	660	804	800	682
Normalized EPS**	\$ 0.44	\$ 1.03	\$ 1.86	\$ 2.85	\$ 3.05	\$ 2.76	\$ 2.40
Share Price	\$ 24.12	\$ 40.75	\$ 35.89	\$ 31.37	\$ 41.50	\$ 8.02 *	\$ 8.02 *

<sup>\*</sup>Share price as of 10/27/08 / EV based on 10/27/08 share price and 9/30/08 balance sheet

<sup>\*\*</sup> Normalized EPS excludes non-cash gains on Cal Dive equity transactions (IPO and Horizon acquisition) and other unusual items. See non-GAAP reconciliation on our website at www.HelixESG.com.

# HELIX ENERGY SOLUTIONS

#### 2009 Outlook

We are working on our 2009 budgeting process and expect to complete by year end. However, our strategy and planning for 2009 is presently based upon the following key assumptions:

- Oil and Gas assumptions
  - Production rate of 55 75 Bcfe
  - Commodity price deck of \$70 oil, \$7 natural gas
- CAPEX levels reduced
  - Approximately 50% of 2008 levels
  - No new major vessel additions planned
- Contracting Services
  - 1H 2009 visibility is good
  - Shelf contracting to be bolstered by hurricane repair business

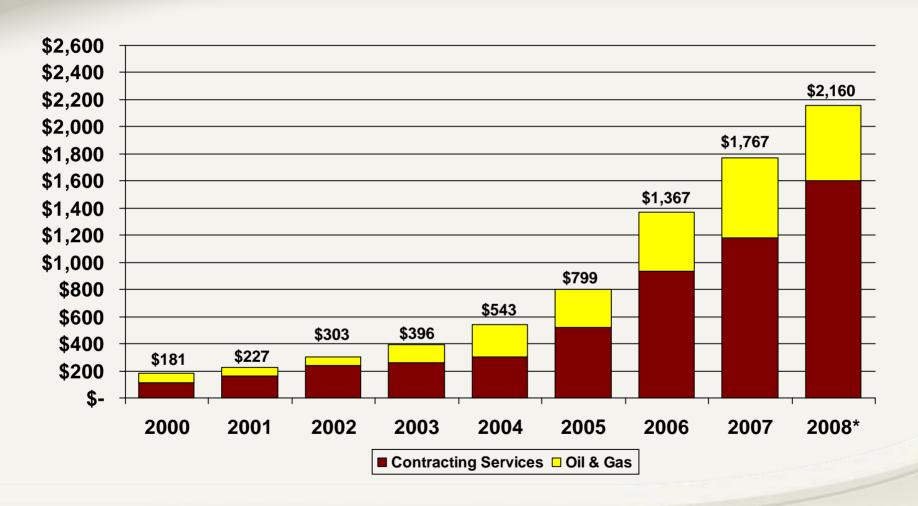


# Financial Information



#### **Consistent Top Line Growth**

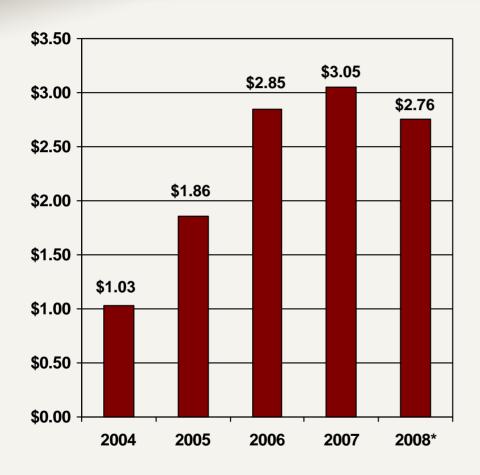
(\$ amounts in millions)



<sup>\* 2008</sup> forecast



#### **Earnings Per Share**



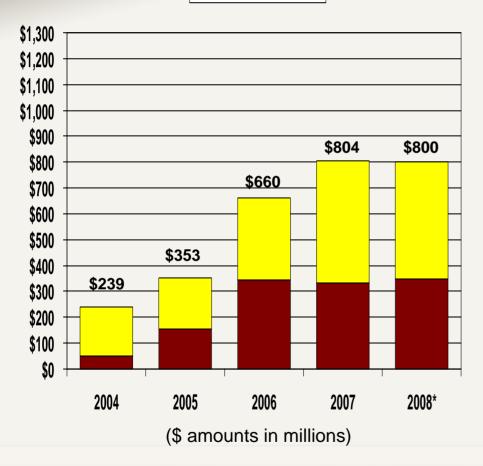
- 2006 results exclude the impact of the gain on sale in the Cal Dive IPO and estimated incremental overhead costs during the year.
- 2007 results exclude the impact of the Cal Dive gain, impairments and other unusual items.
- 2008 results include oil and gas property dispositions and commodity price deck of \$70 oil / \$7 natural gas for Q4-08.

<sup>\* 2008</sup> forecast



#### **Significant Cash Generation – EBITDAX\***





- -2006 results exclude the impact of the gain on sale in the Cal Dive IPO and estimated incremental overhead costs during the year.
- -2007 results exclude the impact of the Cal Dive gain, impairments and other unusual items.
- -2008 results include oil and gas property dispositions and commodity price deck of \$70 oil / \$7 natural gas for Q4-08

<sup>\* 2008</sup> forecast

<sup>\*</sup>See Non-GAAP reconciliation at www.HelixESG.com



## **O&G – 2007 Reserve Report Highlights**

- Pre-tax PV-10 \$4.1 billion; After-tax PV-10 \$2.8 billion
- 677 Bcfe Proved Reserves
  - 373 Bcfe shelf, 304 Bcfe deepwater
  - Proved Developed / PUD Ratio 33/67
  - Natural Gas / Oil Mix 65/35
- Exploration resulted in 244 Bcfe of reserve additions
  - 376% reserve replacement rate
  - 26% reserve growth from 2006
  - 2007 F&D costs \$2.40 / mcfe\*

<sup>\*2007</sup> Exploration + Development + Proved Property Acquisition / Exploratory Additions (U.S. Only)



## **Helix Energy Solutions**

