#### **UNITED STATES SECURITIES AND EXCHANGE COMMISSION** Washington, D.C. 20549

Form 8-K

#### **CURRENT REPORT**

Pursuant to Section 13 or 15(d) of the Securities Exchange Act of 1934

Date of Report (Date of earliest event reported): August 21, 2020



#### HELIX ENERGY SOLUTIONS GROUP, INC.

(Exact name of registrant as specified in its charter)

Minnesota (State or other jurisdiction of incorporation)

001-32936 (Commission File Number)

95-3409686 (IRS Employer Identification No.)

3505 West Sam Houston Parkway North Suite 400

Houston, Texas

77043

(Address of principal executive offices)

(Zip Code)

Registrant's telephone number, including area code 281-618-0400

#### NOT APPLICABLE

(Former name, former address and former fiscal year, if changed since last report)

Title of each class	Trading Symbol(s)	Name of each exchange on which registered						
Securities registered pursuant to Section 12(b) of the Act:								
Pre-commencement communications pursuant to Rule 13e-4(c) under the Exchange Act (17 CFR 240.13e-4(c))								
Pre-commencement communications pursuant to Rule 14d-2(b) under the Exchange Act (17 CFR 240.14d-2(b))								
$\square$ Soliciting material pursuant to Rule 14a-12 under the Exchan	liciting material pursuant to Rule 14a-12 under the Exchange Act (17 CFR 240.14a-12)							
$\square$ Written communications pursuant to Rule 425 under the Sect	ten communications pursuant to Rule 425 under the Securities Act (17 CFR 230.425)							

Check the appropriate box below if the Form 8-K filing is intended to simultaneously satisfy the filing obligation of the registrant under any of the following provisions:

Common Stock HLX New York Stock Exchange

Indicate by check mark whether the registrant is an emerging growth company as defined in Rule 405 of the Securities Act of 1933 (§230.405 of this chapter) or Rule 12b-2 of the Securities Exchange Act of 1934 (§240.12b-2 of this chapter).

Emerging growth company  $\square$ 

If an emerging growth company, indicate by check mark if the registrant has elected not to use the extended transition period for complying with any new or revised financial accounting standards provided pursuant to Section 13(a) of the Exchange Act.

#### Item 7.01 Regulation FD Disclosure.

Helix Energy Solutions Group, Inc. (the "Company") is furnishing this report to disclose an updated Company presentation to be used, or the basis of which will be used, in communications with investors as well as at investor conferences. The presentation materials are attached hereto as Exhibit 99.1 and incorporated by reference herein. The presentation materials are also available on the "For the Investor" page of the Company's website, <a href="https://www.HelixESG.com">www.HelixESG.com</a>.

#### Item 9.01 Financial Statements and Exhibits.

(d) Exhibits.

Exhibit Number Description

99.1 <u>Materials to be used in communications and at conferences.</u>

104 Cover Page Interactive Data File (embedded within the Inline XBRL document

#### **SIGNATURES**

Pursuant to the requirements of the Securities Exchange Act of 1934, the Registrant has duly caused this report to be signed on its behalf by the undersigned hereunto duly authorized.

Date: August 21, 2020

HELIX ENERGY SOLUTIONS GROUP, INC.

By: <u>/s/ Erik Staffeldt</u>

Erik Staffeldt

Executive Vice President and Chief Financial Officer

Helix Energy Solutions Company Update

August 2020





#### FORWARD-LOOKING STATEMENTS

This presentation contains forward-looking statements that involve risks, uncertainties and assumptions that could cause our results to di materially from those expressed or implied by such forward-looking statements. All statements, other than statements of historical fact, an "forward-looking statements" within the meaning of the Private Securities Litigation Reform Act of 1995, including, without limitation, any statements regarding the COVID-19 pandemic and its effects and results, our protocols and plans, our current work continuing, the spot market, our spending and cost reduction plans and our ability to manage current changes; our strategy; any statements regarding visibilit future utilization; any projections of financial items; any statements regarding future operations expenditures; any statements regarding the plans, strategies and objectives of management for future operations; any statements regarding our ability to enter into and/or perform commercial contracts; any statements concerning developments; any statements regarding future economic conditions or performance; a statements of expectation or belief; and any statements of assumptions underlying any of the foregoing. Forward-looking statements are subject to a number of known and unknown risks, uncertainties and other factors that could cause results to differ materially from those in forward-looking statements, including but not limited to market conditions; results from acquired properties; demand for our services; the performance of contracts by suppliers, customers and partners; actions by governmental and regulatory authorities; operating hazards are delays, which include delays in delivery, chartering or customer acceptance of assets or terms of their acceptance; our ultimate ability to realize current backlog; employee management issues; complexities of global political and economic developments; geologic risks; volati oil and gas prices and other risks described from time to time in our reports filed with the Securities and Exchange Commission ("SEC"), including our most recently filed Annual Report on Form 10-K and in our other filings with the SEC, which are available free of charge on SEC's website at www.sec.gov. We assume no obligation and do not intend to update these forward-looking statements except as require the securities laws.

#### Social Media

From time to time we provide information about Helix on social media, including:

Twitter: @Helix ESG

LinkedIn: www.linkedin.com/company/helix-energy-solutions-group

Facebook: <a href="www.facebook.com/HelixEnergySolutionsGroup">www.facebook.com/HelixEnergySolutionsGroup</a>

Instagram

Instagram: www.instagram.com/helixenergysolutions

#### COMPANY OVERVIEW

- Helix Energy Solutions provides specialty services to the offshore energy industry with a focus on well intervention and robotics operations
  - Exposure to the full energy value chain: Oil & Gas to Renewables
  - Oil & Gas services cover the lifecycle of a field and are critical to maximizing production economics
- Three reportable business segments: Well Intervention, Robotics and Production Facilities
- Ample liquidity of \$351 million<sup>2</sup> and significant contract backlog of \$574 million3
- Subsea Services Alliance with Schlumberger provides integrated equipment and services for subsea well intervention





<sup>1</sup> As of July 31, 2020.

<sup>2</sup> As of July 31, 2020. Liquidity is calculated as the sum of cash and cash equivalents plus available capacity under the Company's credit facility; liquidity excludes restricted cash of \$42 million at June 30, 2020 piedged as collateral on a short-term project-related letter of credit.

<sup>3</sup> As of June 30, 2020.

<sup>4</sup> Based on the twelve months ended June 30, 2020. Percentages exclude eliminations and other expenses.

#### **Global Operations**

1,566 employees worldwide¹ and primarily operates in the Gulf of Mexico, Brazil, North Sea, Asia Pacific and West Africa regions



Well Intervention Vessels

Systems

Seven dedicated well intervention vessels

10 Intervention

Vessels Two dedicated ROV support vessels

Trenching

Six intervention riser systems, three subsea intervention lubricators, and one riserless openwater abandonment module Systems

Remotely Operated Vehicles 44 work class ROVs

I-Trencher cutting trencher and three jet trenching systems

Regional Offices Houston, Texas, USA (HQ) Aberdeen, United Kingdom Rio de Janeiro, Brazil Singapore

#### COMPANY HIGHLIGHTS

- World's leading provider of both well intervention and subsea robotics technologies to offshore energy industry
- Pioneer and established leader in rigless offshore well intervention with track record of over 1,400 wells and 25+ years of global experience
- Leading provider of well intervention solutions with a sustainable competitive advantage
- Large and growing addressable market in both well intervention and robotics
- Industry-leading, built-for-purpose fleet that can be mobilized worldwide

- · Experienced and highly skilled workforce
- Strong robotics franchise with deepwater ROV track record in oil & gas, renewable energy, subsea mining, and specialty services that spans over 20+ years
- Strong culture of innovation, with best in class operations and technology portfolio
- Core Health, Safety and Environment (HSE) values with proven track record
- Comprehensive array of solutions offered via strategic alliance with Schlumberger



#### WHY CHOOSE HELIX?

#### Why Helix?

- · Market leader in Well Intervention and Robotics/Trenching
- · Riser-based and riserless interventional capabilities
- · Geographically diverse scope of operations
- · Blue-chip customers
- · Purpose-built, advanced fleet
- · Integrated offerings
- · Increasing contribution of offshore renewables market

#### Why focus on Well Intervention and Robotics/Trenching

- · Low F&D cost for enhanced reserves
- Extended well life via intervention defers cessation of production and P&A spend
- · P&A is regulatory driven; demand should increase over time
- · Demand for a more cost-effective solution to rigs
- Robotics is essential for credible quality performance in deepwater operations
- · Expanding renewables market





#### WELL INTERVENTION

**Helix Well Ops** is a leader in rigless offshore well intervention, providing fast, flexible and high-quality well management services

Our specialist riserless and riser-based well intervention vessels and subsea systems operate worldwide to provide customer value throughout the well life cycle

Low operating costs and ability to mobilize quickly enables Helix's vessels to operate at costs lower than offshore drilling rigs that provide intervention services

Backlog of \$365 million as of June 30, 2020





Based on the twelve months ended June 30, 2020. Amounts exclude eliminations



#### WHAT SETS HELIX APART IN WELL INTERVENTION

- Fleet of seven purpose-built well intervention vessels
- Both riser-based and riserless intervention systems
- Approximately 1,460 well intervention operations performed worldwide
- Over 540 well abandonment operations performed worldwide
- · Geographically diverse scope of operations
- · Blue-chip customer base
- Balanced mix between long-term contracts and spot market operations
- Awarded Petrobras 2018 Supplier of the Year for Maritime Rigs Operations





#### WELL INTERVENTION VESSELS & ASSETS



Q4000 (Gulf of Mexico)

Dynamically positioned class 3 ("DP3") semisubmersible purpose-built vessel for well intervention and construction



### Q5000 (Gulf of Mexico)

DP3 semisubmersible purpose-built vessel for well intervention, construction and other subsea projects



#### Q7000 (West Africa)

DP3 semisubmersible purpose-built vessel for well intervention, decommissioning and other subsea projects



#### Siem Helix 1 & Siem Helix 2

DP3 purpose-built well intervention vessel capable of completing a wide range of subsea projects



#### Seawell (North Sea)

Dynamically positioned class 2 ("DP2") light well intervention and saturation diving vessel



#### Well Enhancer

DP3 custom designed well intervention and saturation diving vessel



#### Intervention Riser Systems (Gulf of Mexico)

Utilized for wireline intervention, production logging, coiled-tubing operations, well stimulation and full plug and abandonment operations



#### Subsea Intervention Lubricators

Enables efficient and cost-effective rise intervention or abandonment solutions subsea wells up to 1,500 m water dept



#### INTEGRATED APPROACH TO SUBSEA WELL SERVICES

#### Subsea Service Alliance created in 2015 to combine the expertise and capabilities of Helix and Schlumberger

- Comprehensive subsea well construction, intervention and decommissioning portfolio
  - Helix provides marine support, operational expertise and project management capabilities
  - Schlumberger provides intervention and completion running technologies and subsea production systems (through OneSubsea)
- Utilizes vessels that can handle well commissioning, intervention, artificial lift and abandonment services
  - · Eliminates the need for costly offshore drilling rigs for support
- Ongoing development of technologies that provide efficient products and services for the offshore market
  - Deep- and ultra-deepwater basins
  - High-pressure, high-temperature environments
  - Novel subsea well access, remediation and intervention for subsea production and processing
- Complementary project managers with extensive experience to provide operational efficiency
- A single source of expertise, services and technologies provides for simpler and more cost-effective subsea well intervention services while maximizing project safety



# Helix

SUBSEA SERVICES ALLIANCE

Schlumberger



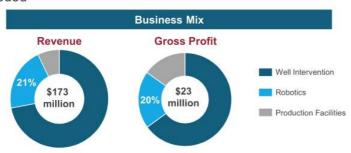
#### **ROBOTICS**

**Helix Robotics Solutions** is a leading supplier of subsea engineering services, operating state of the art remote operated vehicles (ROVs), seabed trenchers, and support/construction vessels

Our deep-water ROV track record spans 20 years, including oil & gas, renewable energy, construction services and specialty services projects executed successfully around the world

Helix has a meaningful market share of the global ROV market and is rapidly expanding into the growing renewable energy industry

Helix charters vessels to support deployment of robotics assets and engages spot vessels on short-term charter agreements as needed





Based on the twelve months ended June 30, 2020. Amounts exclude eliminations



#### **ROBOTICS VESSELS & ASSETS**



Grand Canyon II (Asia Pacific)

A versatile and technically advanced DP3 multirole construction support vessel Under charter agreement through April 2021



#### **ROV Fleet (44 units)**

Highly maneuverable underwater robots that are capable of performing a broad array of subsea construction and well intervention tasks



Grand Canyon III (North Sea)

A versatile and technically advanced DP3 multirole construction support vessel Under charter agreement through May 2023



#### Subsea Trenchers (4 units)

Provides subsea power cable, umbilical, pipeline and flowline trenching in water depths up to 3,000 meters



Vessels of Opportunity

(Global)
Ability to expand and contract based on regional requirements and market conditions



#### **ROVDrill (1 unit)**

Fully automated seabed operated drilling module capable of carrying out a range of drilling, sampling and in SITU tests



#### WHAT SETS HELIX APART IN ROBOTICS







Renewable Energy



Construction Services



Specialty Services

- Helix charters its ROV support vessels, ensuring a modern fleet that can expand and contract based on regional requirements and market conditions
- A fleet of advanced work-class ROVs and trenchers, including several units custom built to our specifications
- Leading provider for water jetting and mechanical cutting trenching solutions and ROV support for offshore oil and gas and wind farm development

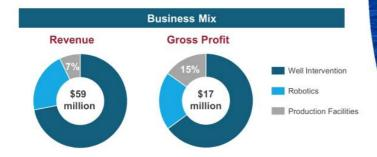


12

#### **PRODUCTION FACILITIES**

**Production Facilities** is a non-core segment that includes the *Helix Producer 1* floating production unit (FPU), which is operating under a production handling contract until at least June 1, 2023

The segment also includes the Helix Fast Response System and our ownership of four wells and related infrastructure associated with the Droshky Prospect in the Gulf of Mexico









#### MACRO OUTLOOK SUPPORTS UPSIDE POTENTIAL

#### Oil & Gas

- Helix business lines are primarily production focused and activity driven by Upstream OpEx budgets
  - COVID-19 resulted in numerous projects being delayed, increase in activity expected in 2021

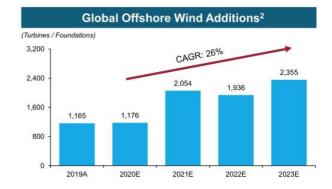
#### Renewable Energy

- Robotics segment continues to expand into the renewables market
  - Market leading position in Europe for trenching services
  - Expanded geographic mix into the U.S. and Asia Pacific
  - · Opportunities to expand services beyond trenching









#### **ENVIRONMENTAL, SOCIAL AND GOVERNANCE**

#### **Environment**

- We help mitigate and remediate the environmental risks associated with offshore drilling and production operations in practice and in-service
- We assist clients with the optimal utilization of wells in order to enhance production from existing wells, meaning fewer new wells need to be drilled and we repair and maintain subsea infrastructure, with the benefit of preventing uncontrolled releases of oil and gas into the environment

#### Social

- · Safety Embraced as a core business value that informs all operations
- Human Capital Our employees are our greatest resource. We focus on attracting and retaining quality employees through tangible and intangible factors, including our company culture
- Compliance Anti-corruption is a cornerstone of our business approach
- · Community Commitment to hiring local talent


#### Governance

- Structures and Process that drive decisions and actions in the best interest of Helix Shareholders
- Board Committees Audit, Compensation and Corporate Governance and Nominating
- Risk Management Critical risk topics form key principles of the decision making process including operational, financial, safety, market, political, compliance, cybersecurity, and reputational issues





# Key Financial Metrics and Outlook



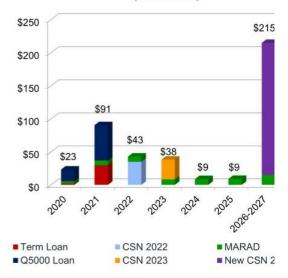


#### PRO FORMA<sup>2</sup> DEBT INSTRUMENT PROFILE

Total pro forma<sup>2</sup> funded debt<sup>1</sup> of \$428 million at 6/30/20

- \$35 million Convertible Senior Notes due 2022 4.25%
- \$30 million Convertible Senior Notes due 2023 4.125%
- \$200 million Convertible Senior Notes due 2026 6.75%
- \$32 million Term Loan LIBOR + 3.25%
  - Quarterly amortization payments of approximately \$0.9 million with a final balloon payment of \$27 million at maturity in Q4 2021
- \$60 million MARAD Debt 4.93%
  - · Semi-annual amortization payments
- \$71 million Q5000 Loan LIBOR + 2.75%
  - · Quarterly amortization payments of approximately \$8.9 million
  - Final maturity payment of \$54 million in January 2021

## Pro Forma<sup>2</sup> Principal Payment Schedule at 6/30 (\$ in millions)





<sup>&</sup>lt;sup>1</sup> Excludes unamortized debt discounts and debt issuance costs

 $<sup>^2</sup>$  Pro forma for repurchase in August 2020 of \$90 million and \$95 million of convertible notes due 2022 and 2023, respectively, and issuance of \$200 million of convertible notes due 2026 and related capped call transaction

#### CURRENT OPERATING ENVIRONMENT

- The ongoing COVID-19 pandemic and its impact on the global economy have resulted in a decrease in the price of oil and caused significant disruption and uncertainty in the oil and gas market
- The pandemic has created challenges for Helix's operations, in particular crew changes due to travel restrictions; the Company has established stringent safety measures and protocols on the vessels and for crew changes
  - Self-isolation before shifts, health questionnaires, screening / virus testing before boarding vessels, longer shifts = reduced travel
  - PPE requirements onboard (including wearing masks and face shields), social distancing, closed common areas, immediate response plan for any personnel showing symptoms
- Demand and pricing for Helix's services has decreased and is expected to remain weak for the near term
- Helix has responded to revenue reductions by responsibly reducing its cost base, including warm stacking two vessels and cutting targeted SG&A spending
- Helix is continuing to take what it believes to be appropriate steps to protect its employees, customers and balance sheet





#### 2020 OUTLOOK: FORECAST

(\$ in millions)	(	2020 Outlook	2019 Actual		
Revenues	\$	655 - 740	\$	752	
Adjusted EBITDA <sup>1,2,3</sup>		115 - 145		180	
Free Cash Flow <sup>1</sup>		40 - 80		31	
Capital Additions <sup>4</sup>		~ 38		161	
Revenue Split:					
Well Intervention	\$	490 - 560	\$	593	
Robotics		145 - 160		172	
Production Facilities <sup>3</sup>		55		61	
Eliminations <sup>5</sup>	2	(35)	7	(74)	
Total	\$	655 - 740	\$	752	

- 1 Adjusted EBITDA and Free Cash Flow are non-GAAP financial measures. See non-GAAP reconciliations on slide 25
- 2 2020 Outlook and 2019 Actual include an approximate \$20 million reduction in EBITDA for mobilization costs paid in 2016-2017 for the Brazil contracts and expensed over the term of the contracts
- <sup>3</sup> 2020 Outlook includes nominal benefit from oil and gas production
- 4 2020 Outlook and 2019 Actual include regulatory certification costs for our vessels and systems; 2019 Actual includes capitalized interest; capitalized interest in 2020 Outlook is nominal
- 5 2019 Actual includes approximately \$28 million of eliminations associated with intercompany P&A work on two Droshky wells performed for our Production Facilities segment

#### 2020 OUTLOOK

Total backlog at June 30, 2020 was approximately \$574 million (\$365 million for Well Intervention), of which approximately \$263 million was expected to be realized during the remainder of 2020

#### **Well Intervention Outlook**

- · Q4000 (Gulf of Mexico) contracted backlog through August, identified opportunities into Q4
- Q5000 (Gulf of Mexico) contracted with BP through remainder of 2020
- IRS rental units (Gulf of Mexico) 15K IRS identified opportunity during Q4; 10K IRS idle
- Well Enhancer (North Sea) contracted backlog into September, identified opportunities into Q4
- Seawell (North Sea) vessel warm stacked in Leith, available in the spot market
- Q7000 (West Africa) vessel warm stacked in Tenerife with earliest opportunities in West Africa Q4 2020 or Q1 2021
- Siem Helix 1 & 2 (Brazil) under contract for Petrobras; scheduled maintenance for Siem Helix 1 in Q3 with minimal expected downtime



#### 2020 OUTLOOK

#### **Robotics Outlook**

- Grand Canyon II (Asia Pacific) contracted for flotel and ROV support project through Q3;
   identified prospects for Q4 and expected good utilization during remainder of 2020
- *Grand Canyon III* (North Sea) currently performing export cable trenching in North Sea through Q3; good utilization with additional follow-on trenching expected during Q4
- Ross Candies (Gulf of Mexico) charter commitment expired in early August; currently operating vessel on "pay as you go" basis over near term
- Renewables site clearance ongoing North Sea wind farm site clearance project (boulder removal) utilizing two vessels of opportunity expected to continue into Q4; UXO portion of project completed in early July
- Decommissioning mobilized Skandi Acergy in August for expected 60 days combined North Sea decommissioning project with Helix Well Intervention



## 2020 Capital additions are currently forecasted at approximately \$38 million, consisting of the following:

- Growth Capex \$5 million related primarily to completion of Q7000 and related intervention system
- Maintenance Capex \$33 million primarily for regulatory certification costs on our vessels and systems, including regulatory certification costs on Q4000, Q5000 and Seawell
- · Capital additions for the remainder of 2020 expected to be \$11 million

#### **Balance Sheet**

- On August 14, 2020, we refinanced \$185 million of our convertible notes due 2022 and 2023 by issuing \$200 million of new convertible notes due 2026
- Our total funded debt<sup>1</sup> level is expected to decrease by \$23 million (from \$428 million pro forma at June 30, 2020 to \$405 million at December 31, 2020) as a result of scheduled principal payments
- Tax refunds related to the CARES Act of approximately \$16-20 million expected during the second half of 2020 and early 2021

1 Excludes unamortized debt discounts and issuance costs



#### LOOKING AHEAD

- Despite the current challenging market conditions driven by the ongoing COVID-19 pandemic and weak and volatile oil prices, we believe Helix is in a relatively good position
- We are managing COVID-19 challenges head-on and minimizing disruptions to our operations thus far
- We have strong backlog and a balanced mix between long-term contracts and spot market operations
- We are able to scale down our costs with our current level of activity and can scale back up quickly when activity recovers
- In our Robotics segment, we have expanded our renewables and non-oil and gas offerings, and we are continuing to right-size our cost structure, mitigating the current market's impact on the segment
- We continue to focus on contract execution and strengthening our balance sheet



## Non-GAAP Reconciliations and Supplemental Information





(\$ in thousands, unaudited)		Three Months Ended				Six Months Ended			Twevle Months Ended			
		6/30/20		6/30/19		3/31/20		6/30/20		6/30/19		12/31/19
Adjusted EBITDA:												
Net income (loss)	\$	5,450	\$	16,823	\$	(13,928)	\$	(8,478)	\$	18,141	\$	57,697
Adjustments:												
Income tax provision (benefit)		(271)		2,876		(21,093)		(21,364)		3,200		7,859
Net interest expense		7,063		2,205		5,746		12,809		4,303		8,333
Loss on extinguishment of long-term debt		-		18		-		-		18		18
Other (income) expense, net		2,069		1,311		10,427		12,496		145		(1,165)
Depreciation and amortization		33,969		28,003		31,598		65,567		56,512		112,720
Goodwill impairment		-		-		6,689		6,689		_		-
Non-cash gain on equity investment				17.0		5		2.51		100		(1,613)
EBITDA	\$	48,280	\$	51,236	\$	19,439	\$	67,719	\$	82,319	\$	183,849
Adjustments:										9.		
Gain on disposition of assets, net	\$	(473)	\$	-	\$	-	\$	(473)	\$	-	\$	2
General provision for current expected credit losses		108		-		586		694		1.50		-
Realized losses from FX contracts not designated as												
hedging instruments		-		(912)		(682)		(682)		(1,781)		(3,761)
Adjusted EBITDA	\$	47,915	\$	50,324	\$	19,343	\$	67,258	\$	80,538	\$	180,088
Free cash flow:												
Cash flows from operating activities	\$	23,264	\$	66,807	S	(17.222)	\$	6.042	\$	32,561	\$	169,669
Less: Capital expenditures, net of proceeds from sale	of	.80	10.7	82	8		50	20	(5)	(5)	*	20
assets		(4,692)		(13,303)		(12,389)		(17,081)		(24,933)		(138,304)
Free cash flow	S	18,572	\$	53.504	S	(29,611)	\$	(11,039)	\$	7.628	\$	31,365

We define EBITDA as earnings before income taxes, net interest expense, gain or loss on extinguishment of long-term debt, net other income or expense, and depreciation and amortization expense. Non-cash impairment losses on goodwill and other long-lived assets and gains and losses on equity investments are also added back if applicable. To arrive at our measure of Adjusted EBITDA, we exclude the gain or loss on disposition of assets and the general provision for current expected credit losses, if any. In addition, we include realized losses from foreign currency exchange contracts not designated as hedging instruments and other than temporary loss on note receivable, which are excluded from EBITDA as a component of net other income or expense. We define free cash flows from operating activities less capital expenditures, net of proceeds from sale of assets. We use EBITDA and free cash flow to monitor and facilitate internal evaluation of the performance of our business operations, to facilitate external comparison of our business results to those of others in our industry, to analyze and evaluate financial strategic planning decisions regarding our systements and acquisitions, to plan and evaluate operating budgets, and in certain cases, to report our results to the holders of our debt as required by our debt covenants. We believe that our measures of EBITDA and free cash flow provide useful information to the public regarding our operating performance and ability to service debt and fund capital expenditures and may help our investors understand and compare our results to other companies that have different financing, capital and tax structures. Other companies that have different financing, capital and tax structures. Other companies that have different financing, capital and tax structures. Other companies that have different financing of the provided provided to the considered in isolation or as a substitute for, but instead are supplementant to, income from operations, net income, cash flows from operating



# Thank you

#### We continue to implement and improve Environmental, Social and Governance ("ESG") initiatives and disclosures throughout our business.

In conjunction with support from management and our Board of Directors, we incorporate ESG initiatives into our core business values and priorities of safety, sustainability and value creation. We emphasize constant improvement by continually striving to improve our safety record, reducing our environmental impact, and increasing transparency.

In 2019, we continued to decrease our Total Recordable Incident Rate from prior years, continued to expand our business with renewable energy customers, and published our first Corporate Sustainability Report. A copy of our current Corporate Sustainability Report is available on our website at <a href="https://www.HelixESG.com/about-helix/corporate-sustainability">www.HelixESG.com/about-helix/corporate-sustainability</a>.



